Student Travel Tally Report:

School Name: Bacich

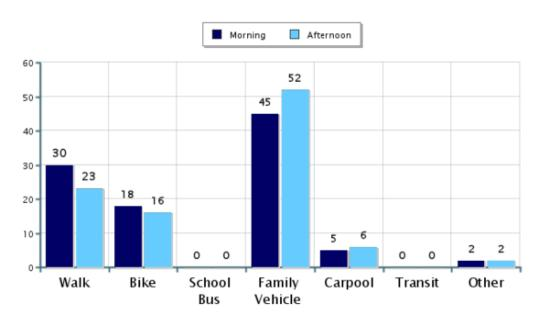
Month and Year Collected: September 2023

Number of

Classrooms Included in Report: 22

Number of Students: 550

Morning and Afternoon Travel Mode Comparison

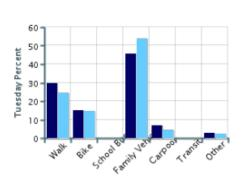


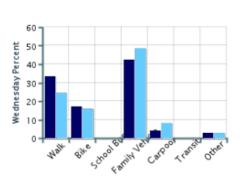
Morning and Afternoon Travel Mode Comparison

	Number of Trips	Walk	Bike	School Bus	Family Vehicle	Carpool	Transit	Other
Morning	1186	30%	18%	0%	45%	5%	0%	2%
Afternoon	1083	23%	16%	0%	52%	6%	0%	2%
Percentage	es may not	total 1009	% due to 1	rounding.				

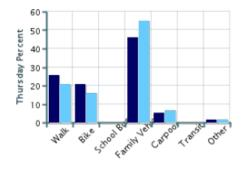
Morning and Afternoon Travel Mode Comparison by Day

Morning





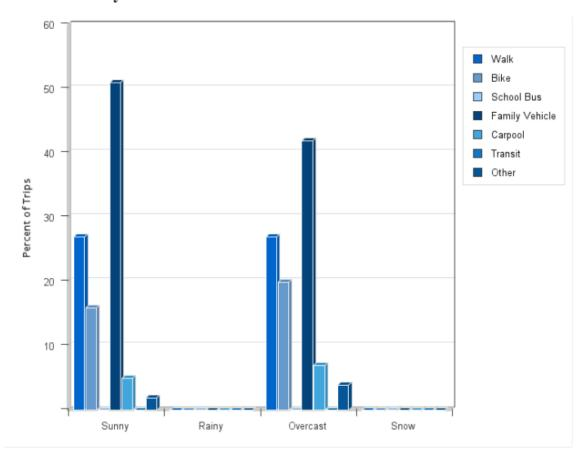
Afternoon



Morning and Afternoon Travel Mode Comparison by Day

	Number of Trips	Walk	Bike	School Bus	Family Vehicle	Carpool	Transit	Other
Tuesday AM	371	30%	15%	0%	46%	7%	0%	3%
Tuesday PM	345	24%	14%	0%	54%	5%	0%	3%
Wednesday AM	406	33%	17%	0%	42%	4%	0%	3%
Wednesday PM	370	25%	16%	0%	48%	8%	0%	3%
Thursday AM	409	26%	21%	0%	46%	5%	0%	2%
Thursday PM	368	21%	16%	0%	55%	7%	0%	2%
Percentages may	not total 1	00% due to	o rounding					

Travel Mode by Weather Conditions



Travel Mode by Weather Condition

Weather Condition	Number of Trips	Walk	Bike	School Bus	Family Vehicle	Carpool	Transit	Other
Sunny	1671	27%	16%	0%	51%	5%	0%	2%
Rainy	0	0%	0%	0%	0%	0%	0%	0%
Overcast	598	27%	20%	0%	42%	7%	0%	4%
Snow	0	0%	0%	0%	0%	0%	0%	0%
Percentages	may not tot	tal 100% d	ue to roun	ding.				