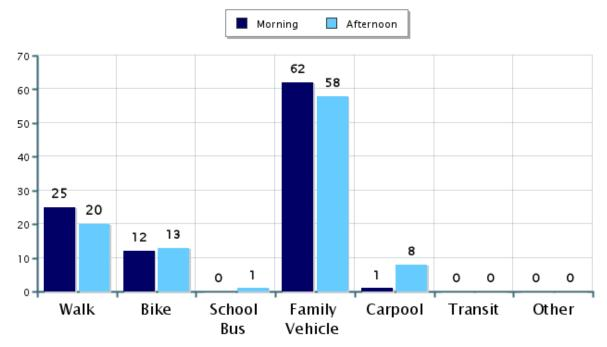
Student Travel Tally Report: Manor Elementary

Month and Year Collected: May 2023 **Enrollment:** 235

Classrooms **Included** in Report: 6

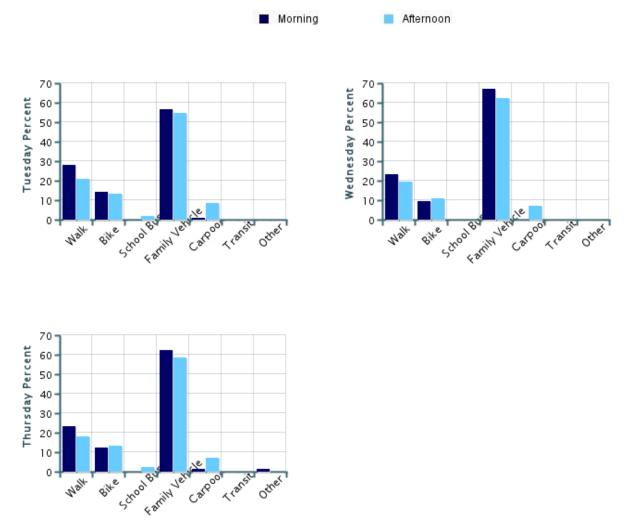
This report contains information from your school's classrooms about students' trip to and from school. The data used in this report were collected using the in-class Student Travel Tally questionnaire from the National Center for Safe Routes to School.



Morning and Afternoon Travel Mode Comparison

Morning and Afternoon Travel Mode Comparison

	Number of Trips	Walk	Bike	School Bus	Family Vehicle	Carpool	Transit	Other		
Morning	268	25%	12%	0%	62%	0.7%	0%	0.4%		
Afternoon	268	20%	13%	1%	58%	8%	0%	0%		
Percentages may not total 100% due to rounding.										



Morning and Afternoon Travel Mode Comparison by Day

Morning and Afternoon Travel Mode Comparison by Day

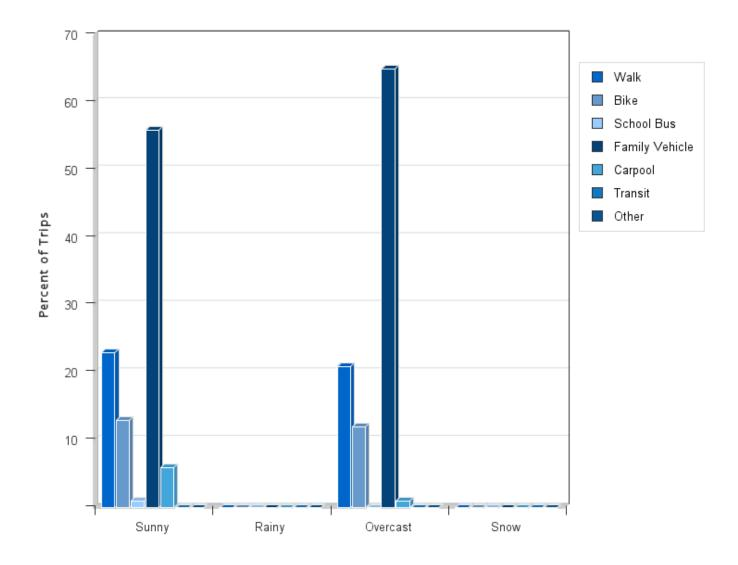
	Number of Trips	Walk	Bike	School Bus	Family Vehicle	Carpool	Transit	Other
Tuesday AM	104	28%	14%	0%	57%	1.0%	0%	0%
Tuesday PM	104	21%	13%	2%	55%	9%	0%	0%
Wednesday AM	82	23%	10%	0%	67%	0%	0%	0%
Wednesday PM	82	20%	11%	0%	62%	7%	0%	0%
Thursday AM	82	23%	12%	0%	62%	1%	0%	1%
Thursday PM	82	18%	13%	2%	59%	7%	0%	0%
D	1 1	000/ 1 /	1.					

Percentages may not total 100% due to rounding.

Travel Mode by Weather Conditions

10 0

Walt



Travel Mode by Weather Condition

Weather Condition	Number of Trips	Walk	Bike	School Bus	Family Vehicle	Carpool	Transit	Other
Sunny	331	23%	13%	1%	56%	6%	0%	0.3%
Rainy	0	0%	0%	0%	0%	0%	0%	0%
Overcast	205	21%	12%	0%	65%	1%	0%	0%
Snow	0	0%	0%	0%	0%	0%	0%	0%
_								

Percentages may not total 100% due to rounding.