# **Student Travel Tally Report: Cove Elementary**

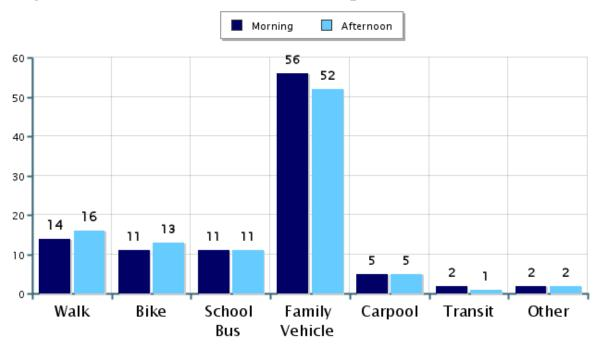
Month and Year Collected: May 2023

**Enrollment:** 319

Number of Classrooms Included in Report: 16

This report contains information from your school's classrooms about students' trip to and from school. The data used in this report were collected using the in-class Student Travel Tally questionnaire from the National Center for Safe Routes to School.

### **Morning and Afternoon Travel Mode Comparison**

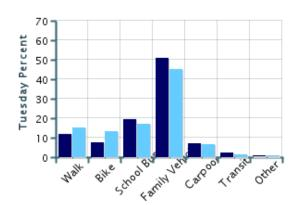


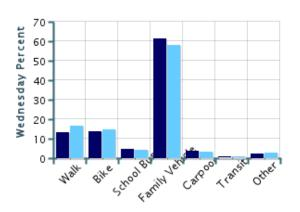
#### Morning and Afternoon Travel Mode Comparison

	Number of Trips	Walk	Bike	School	Family Vehicle	Carpool	Transit	Other
Morning	633	14%	11%	11%	56%	5%	2%	2%
Afternoon	594	16%	13%	11%	52%	5%	1%	2%

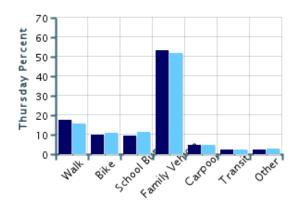
### Morning and Afternoon Travel Mode Comparison by Day

■ Morning





Afternoon

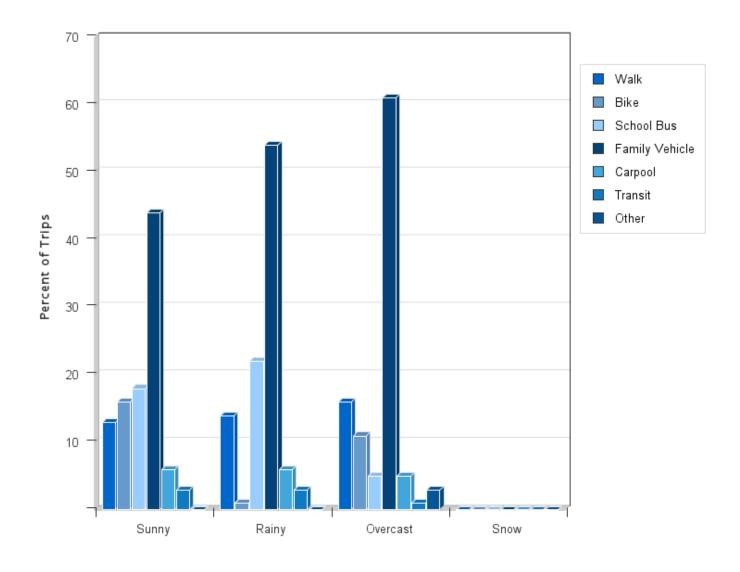


### Morning and Afternoon Travel Mode Comparison by Day

	Number of Trips	Walk	Bike	School Bus	Family Vehicle	Carpool	Transit	Other
Tuesday AM	210	12%	8%	20%	51%	7%	2%	0.5%
Tuesday PM	194	15%	13%	17%	45%	7%	2%	0.5%
Wednesday AM	263	13%	14%	5%	62%	4%	0.4%	2%
Wednesday PM	217	17%	15%	4%	58%	3%	0.5%	3%
Thursday AM	160	18%	10%	9%	53%	5%	3%	3%
Thursday PM	183	16%	11%	11%	52%	5%	2%	3%

Percentages may not total 100% due to rounding.

#### **Travel Mode by Weather Conditions**



## **Travel Mode by Weather Condition**

Weather	Number	Walk	Bike	School	Family	Composi	Tuangit	Othon
Condition	of Trips			Bus	Vehicle	Carpool	Transit	Other
Sunny	419	13%	16%	18%	44%	6%	3%	0.5%
Rainy	78	14%	1%	22%	54%	6%	3%	0%
Overcast	709	16%	11%	5%	61%	5%	0.6%	3%
Snow	0	0%	0%	0%	0%	0%	0%	0%
T		1 1000/ 1		4.				

Percentages may not total 100% due to rounding.