Student Travel Tally Report: One School in One Data Collection Period

School Name: Olive Elementary School

School Group: Marin Safe Routes to Schools

School Enrollment: 340

% of Students reached by SRTS activities: Don't Know

Number of Classrooms Included in Report: 14

Set ID: 20464

Month and Year Collected: May 2016

Date Report Generated: 11/25/2016

Tags: 2016 Spring Student Tally

This report contains information from your school's classrooms about students' trip to and from school. The data used in this report were collected using the in-class Student Travel Tally questionnaire from the National Center for Safe Routes to School.

Morning and Afternoon Travel Mode Comparison

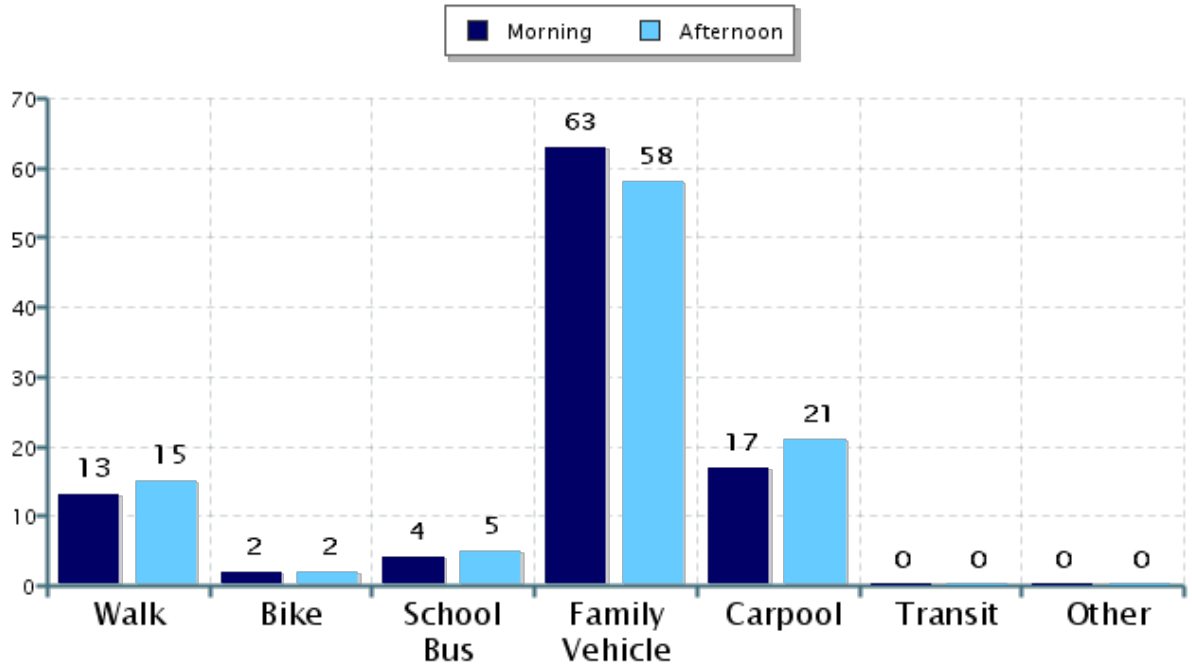

Morning and Afternoon Travel Mode Comparison

	Number of Trips	Walk	Bike	School Bus	Family Vehicle	Carpool	Transit	Other
Morning	825	13%	2%	4%	63%	17%	0%	0.1%
Afternoon	837	15%	2%	5%	58%	21%	0%	0%

Percentages may not total 100% due to rounding.

Morning and Afternoon Travel Mode Comparison by Day

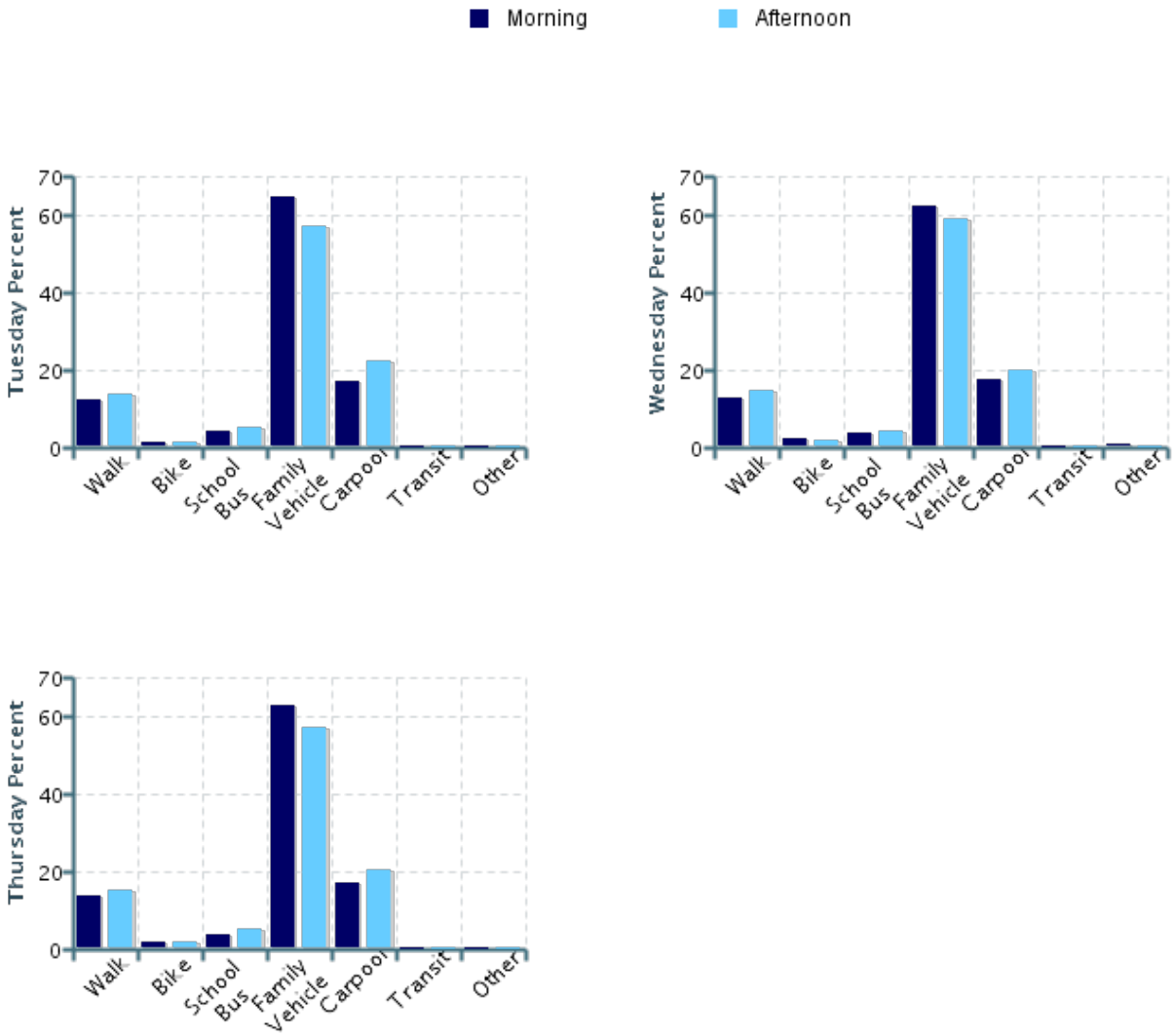

Morning and Afternoon Travel Mode Comparison by Day

	Number of Trips	Walk	Bike	School Bus	Family Vehicle	Carpool	Transit	Other
Tuesday AM	263	13%	2%	4%	65%	17%	0%	0%
Tuesday PM	277	14%	1%	5%	57%	22%	0%	0%
Wednesday AM	283	13%	2%	4%	63%	18%	0%	0.4%
Wednesday PM	282	15%	2%	4%	59%	20%	0%	0%
Thursday AM	279	14%	2%	4%	63%	17%	0%	0%
Thursday PM	278	15%	2%	5%	57%	21%	0%	0%

Percentages may not total 100% due to rounding.

Travel Mode by Weather Conditions

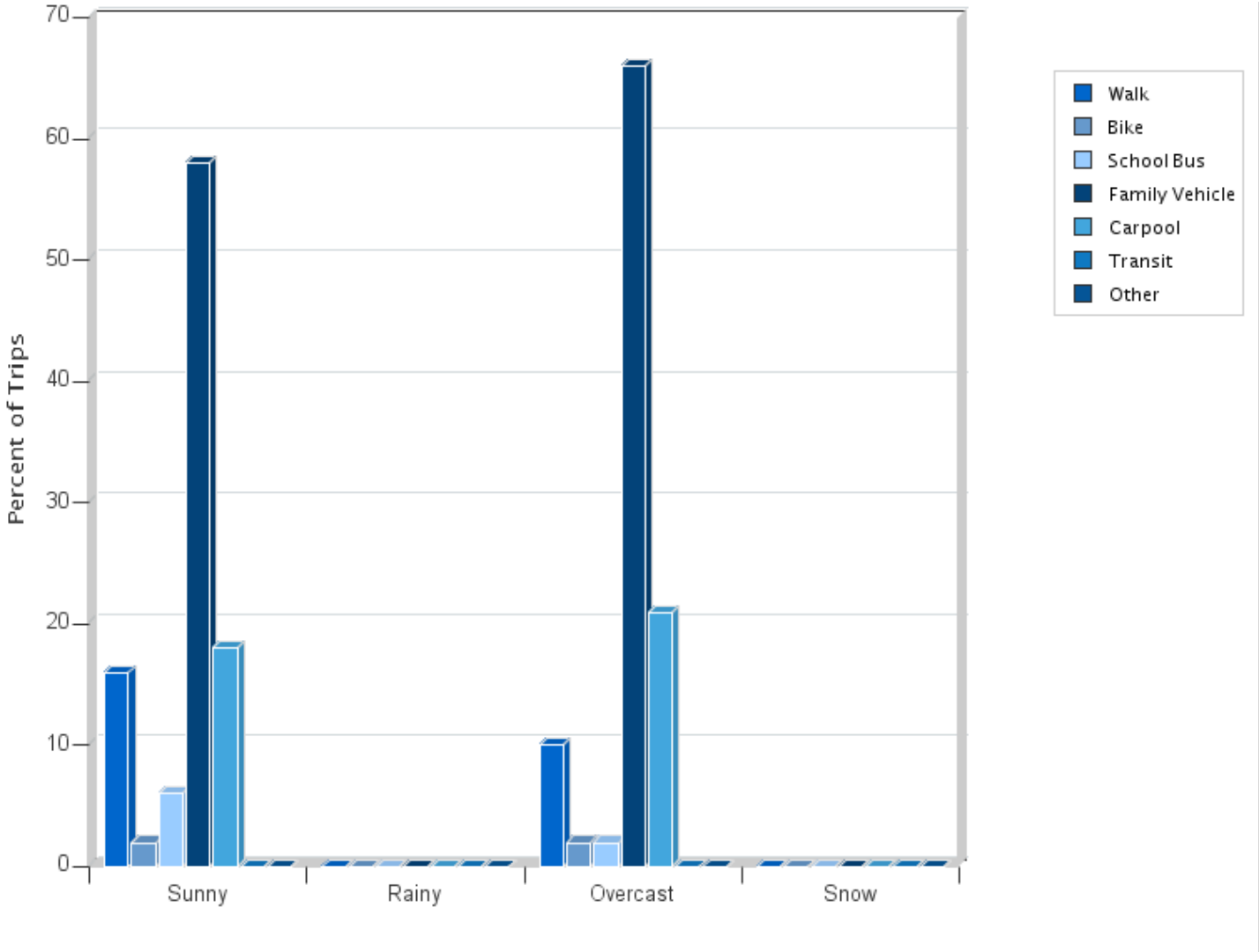

Travel Mode by Weather Condition

Weather Condition	Number of Trips	Walk	Bike	School Bus	Family Vehicle	Carpool	Transit	Other
Sunny	1139	16%	2%	6%	58%	18%	0%	0%
Rainy	0	0%	0%	0%	0%	0%	0%	0%
Overcast	523	10%	2%	2%	66%	21%	0%	0.2%
Snow	0	0%	0%	0%	0%	0%	0%	0%

Percentages may not total 100% due to rounding.