Student Travel Tally Report: One School in One Data Collection Period

School Name: Marin Primary Middle School

School Group: Marin Safe Routes to Schools

School Enrollment: 355

% of Students reached by SRTS activities: Don't Know

Number of Classrooms Included in Report: 10

Set ID: 20469

Month and Year Collected: May 2016

Date Report Generated: 11/25/2016

Tags: 2016 Spring Student Tally

This report contains information from your school's classrooms about students' trip to and from school. The data used in this report were collected using the in-class Student Travel Tally questionnaire from the National Center for Safe Routes to School.

Morning and Afternoon Travel Mode Comparison

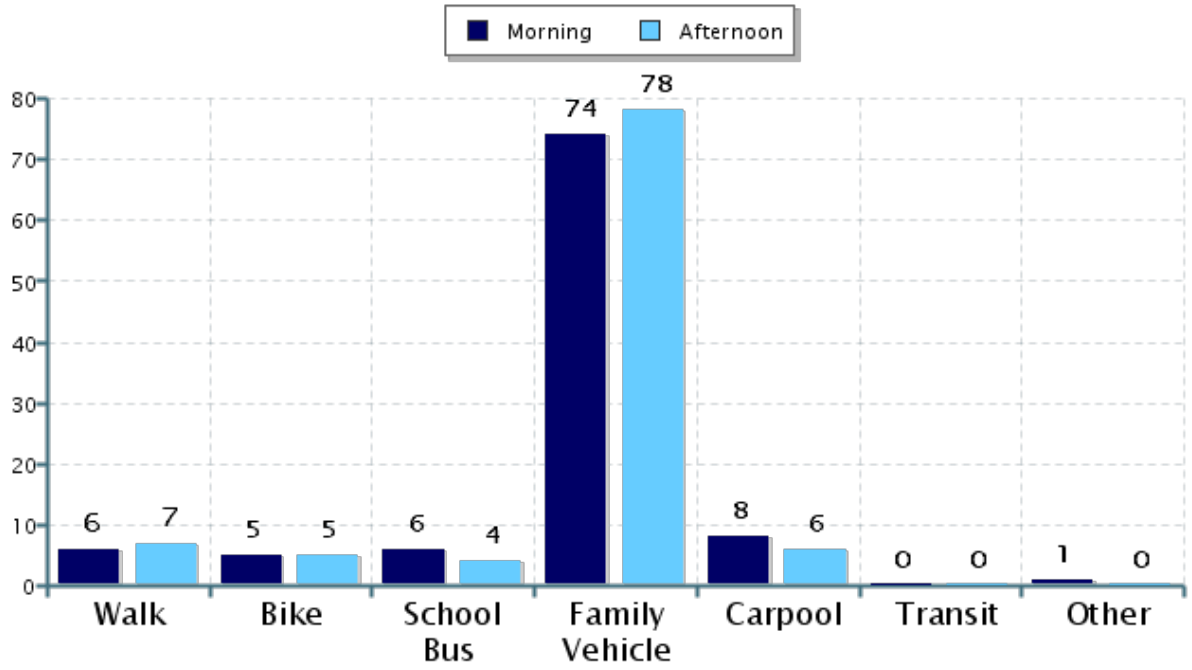

Morning and Afternoon Travel Mode Comparison

	Number of Trips	Walk	Bike	School Bus	Family Vehicle	Carpool	Transit	Other
Morning	674	6%	5%	6%	74%	8%	0%	0.6%
Afternoon	608	7%	5%	4%	78%	6%	0%	0.2%

Percentages may not total 100% due to rounding.

Morning and Afternoon Travel Mode Comparison by Day

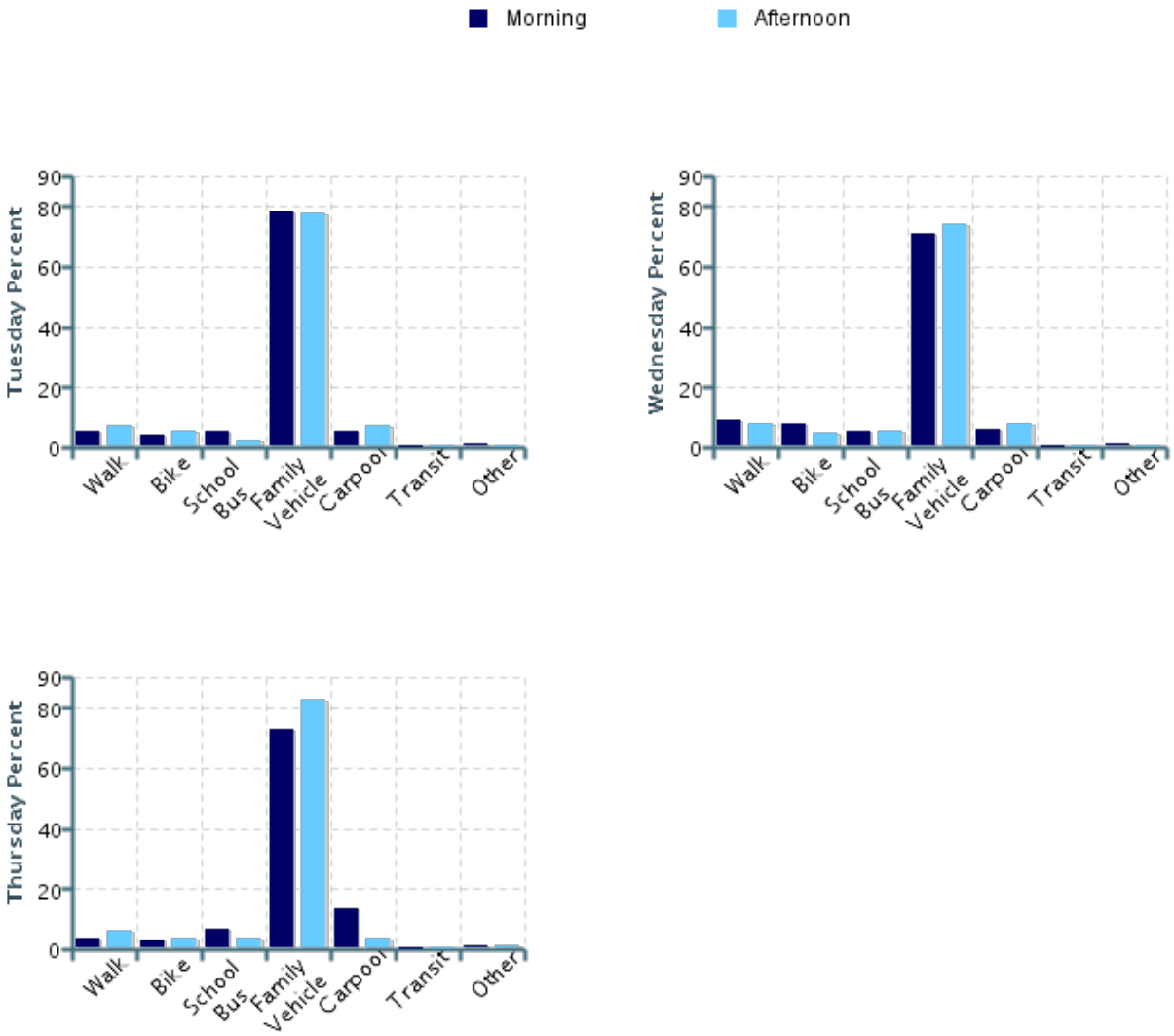

Morning and Afternoon Travel Mode Comparison by Day

	Number of Trips	Walk	Bike	School Bus	Family Vehicle	Carpool	Transit	Other
Tuesday AM	242	6%	5%	5%	78%	5%	0%	0.8%
Tuesday PM	221	7%	5%	2%	78%	7%	0%	0%
Wednesday AM	246	9%	8%	6%	71%	6%	0%	0.4%
Wednesday PM	222	8%	5%	5%	74%	8%	0%	0%
Thursday AM	186	4%	3%	6%	73%	13%	0%	0.5%
Thursday PM	165	6%	4%	4%	82%	4%	0%	0.6%

Percentages may not total 100% due to rounding.

Travel Mode by Weather Conditions

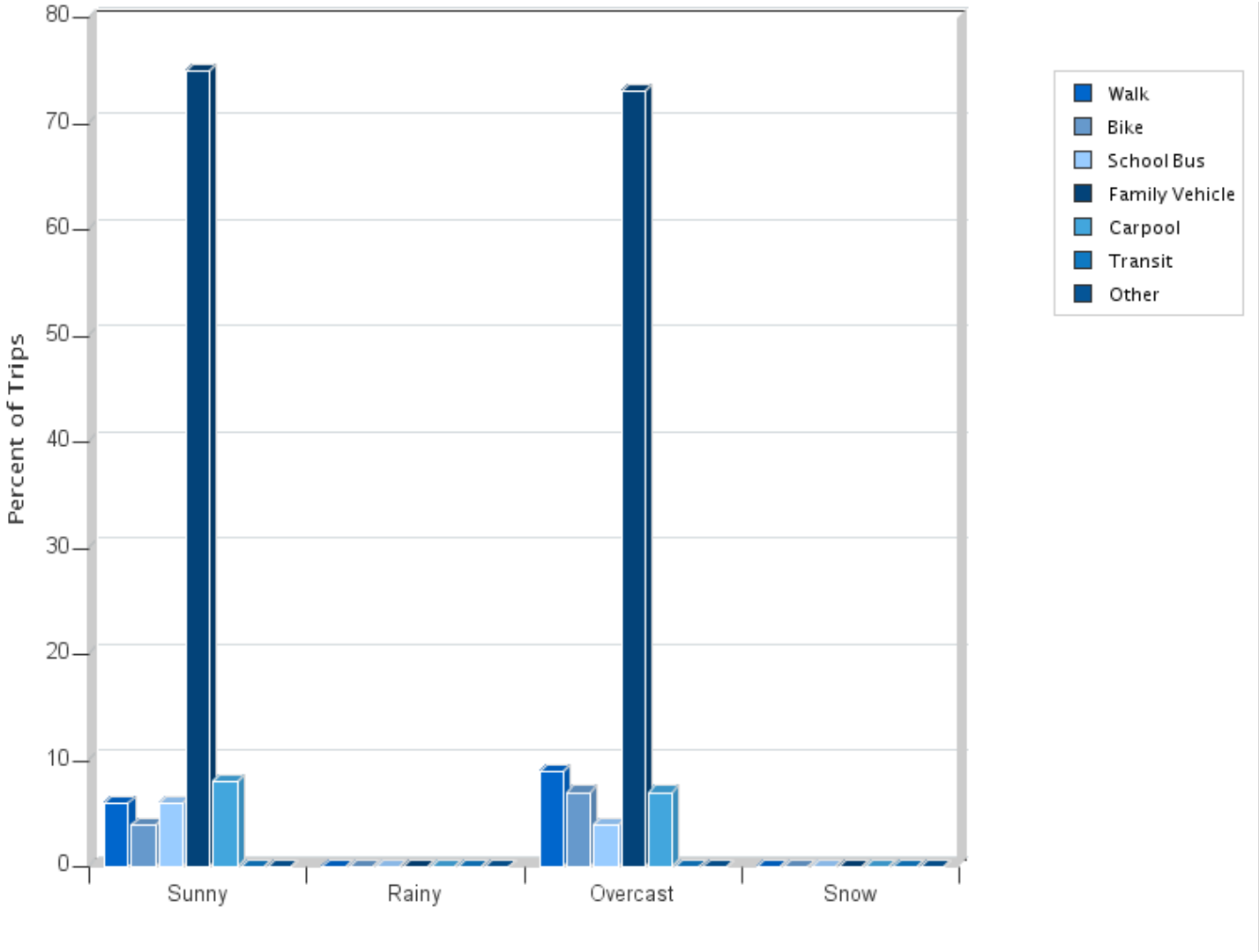

Travel Mode by Weather Condition

Weather Condition	Number of Trips	Walk	Bike	School Bus	Family Vehicle	Carpool	Transit	Other
Sunny	601	6%	4%	6%	75%	8%	0%	0.5%
Rainy	0	0%	0%	0%	0%	0%	0%	0%
Overcast	505	9%	7%	4%	73%	7%	0%	0.4%
Snow	0	0%	0%	0%	0%	0%	0%	0%

Percentages may not total 100% due to rounding.